





Improve knowledge in Agro-ecology and Exploit natural regulation mechanisms



Calonnec Agnès





Which architecture modifications affect the risk and dynamics of pathogen and insect infestations?

Can plant architecture be used to control pests and reduce pesticide use?

Which cultural practices can modify plant growth and architecture?

How to combine this driver with others?



SUMMARY

- Plant Canopy Architecture and Epidemiology.
- ✤ Key results.
- EpiArch a Key action SMaCH and a scientific network.

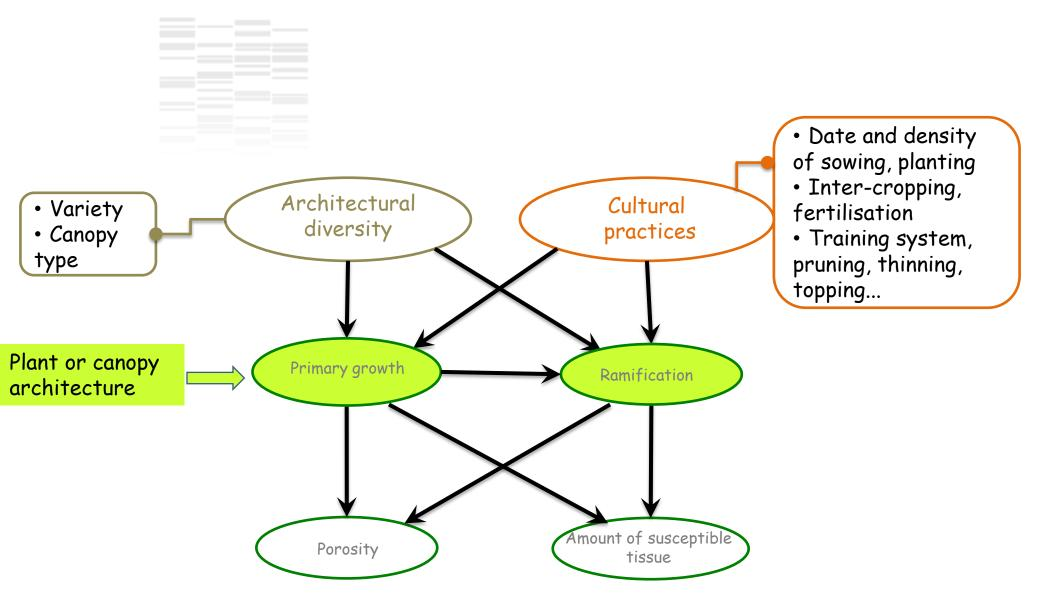






Plant - Canopy Architecture and Epidemiology







Cultural practices

Grapevine

Training system Pruning type

Density of plantation Date of pruning Cover-cropping





Training system





Apple tree

Training system Pruning types







plant population density

simulated time: 24.04.09 late sowing date




high plant nonulation density

Carrots Trimming



Architectural diversity

Different varieties with various canopy type: effects on primary growth, ramification, porosity

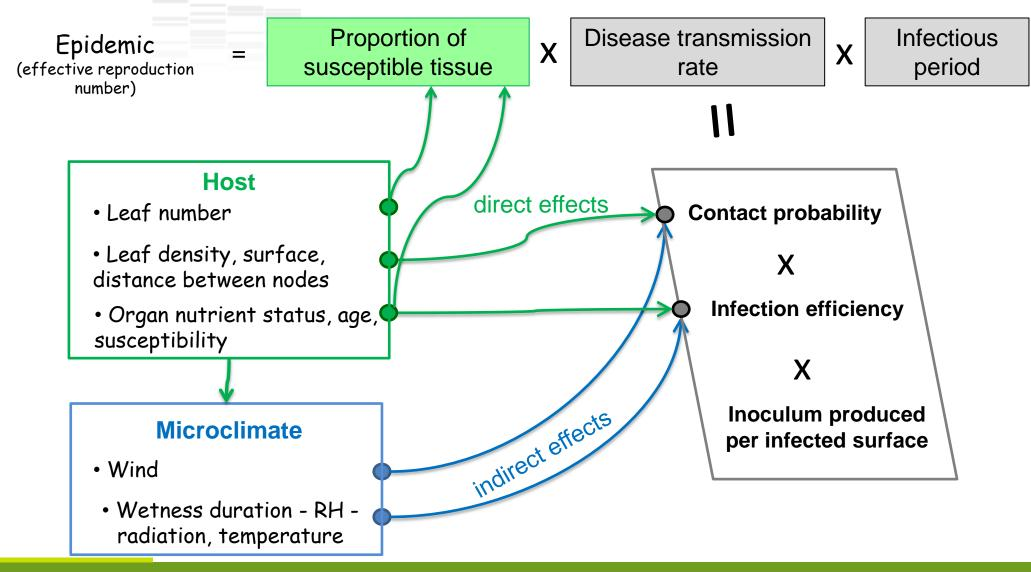


cv. Monalisa





What makes an epidemic?





Traits like infection constraints, Spore type, dispersion processes depends on pathogen

Powdery mildews Wind dispersed Water reluctant Resource dependant



Anthracnose, mildews Wind, splash, runoff dispersed Infection wetness dependent



Ascochytose Wind, splash dispersal Infection wetness dependent






Architecture-Insects interactions can depend on the life-history traits: mobility, body size, feeding strategies

Mirids / Cocoa

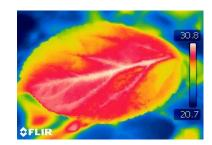




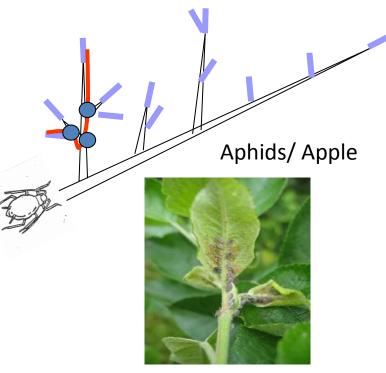
Shading can limit their infestations

Arthropods / Apple



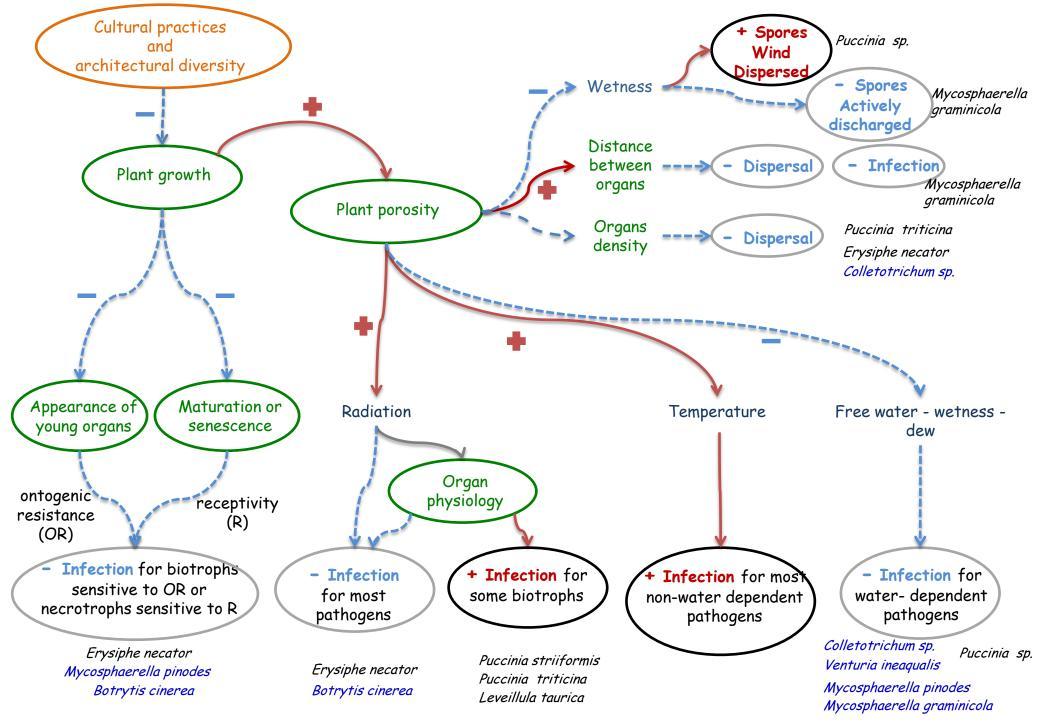


They are able to quickly escape high temperature



Branching can limit their ability to move and find ressourses





Relationships between plant growth & architecture: complex and contradictory

Necessity to use control experiments to assess and disentangle the factors

Necessity to develop and use models to characterise and explore these relationships test various cultural practices

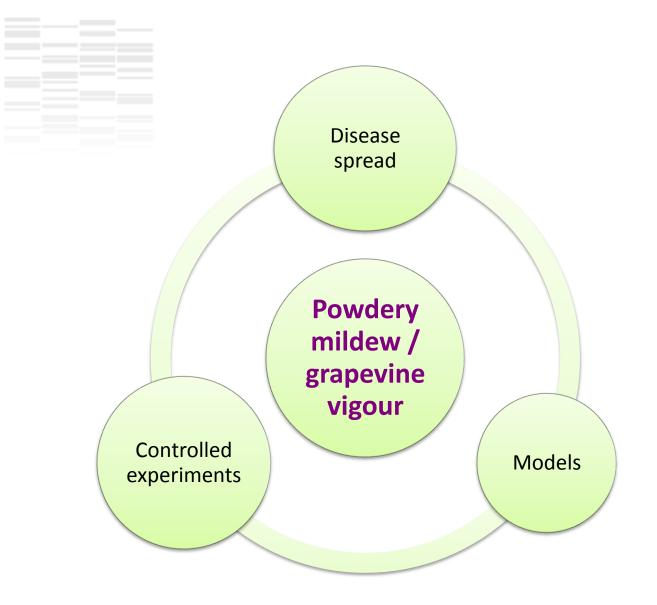




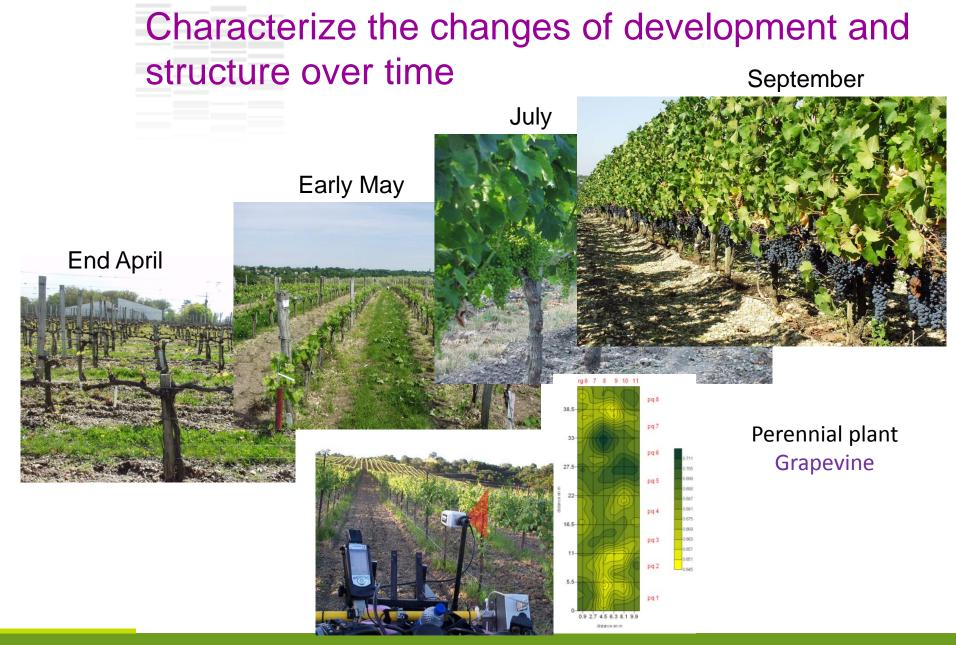


Key results



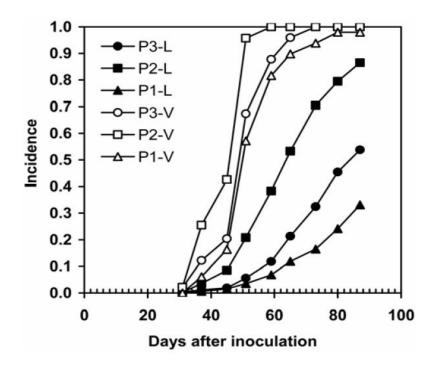








Evolution of disease spread in plots with various levels of vigour



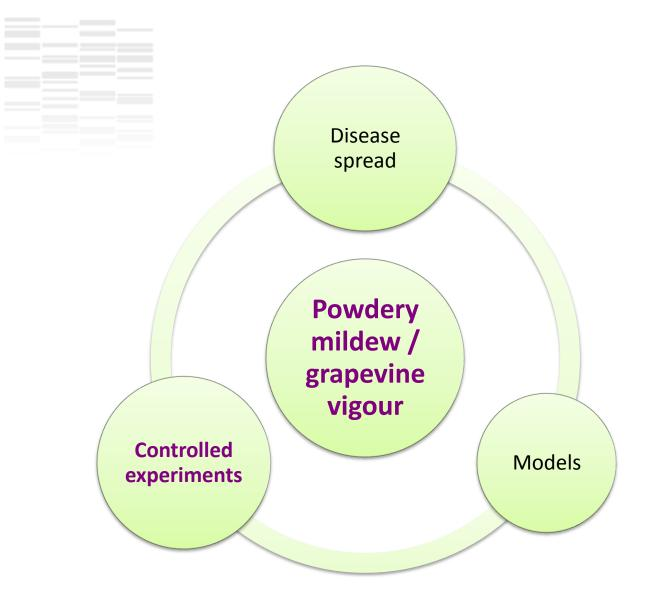
Velocity of disease spread up to 4 times lower on plots with low vigour

Calonnec et al., 2009, Phytopathology 99:411-422

This can be explained by the rate of leaf emergence Valdes et al., 2011, Crop protection, 30:1168-1177


Can it be explained by modification of leaf susceptibility in vigorous plots?







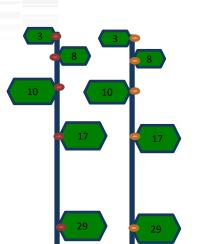
Controlled experiments to disentangle the processes



Characterise plant growth (shoot length, rate of leaf emergence..)



Dualex



Sampled shoots from two training systems

and physiology (chlorophyll, Nitrogen...) in the lab.



for each leaf (age, area, physiology)



Pathogenicity tests



% Infection



Water content



Sporulation...





Sugar indicator of sink to NBI index of vigour Leaf age indicator of source transition susceptibility 10 3 35000 P=0 WC WC 9 WC P=0 30000 2.5 CC CC 8 CC 7 25000 2 6 P=0.05 20000 NBI **∂** 1.5 5 P=0.028 Spo 15000 4 _P=0.984 1 3 10000 2 0.5 5000 1 0 0 0 0 10 20 30 40 10 20 30 0 40 10 20 30 0 40 Age des feuilles Age des feuilles Age des feuilles Indicator of ontogenic Indicator of vigour for old Leaves that differ for amount resistance of NBI are no longer leaves

susceptible

Difference of physiology measured between plots cannot explain the variability of disease severity!

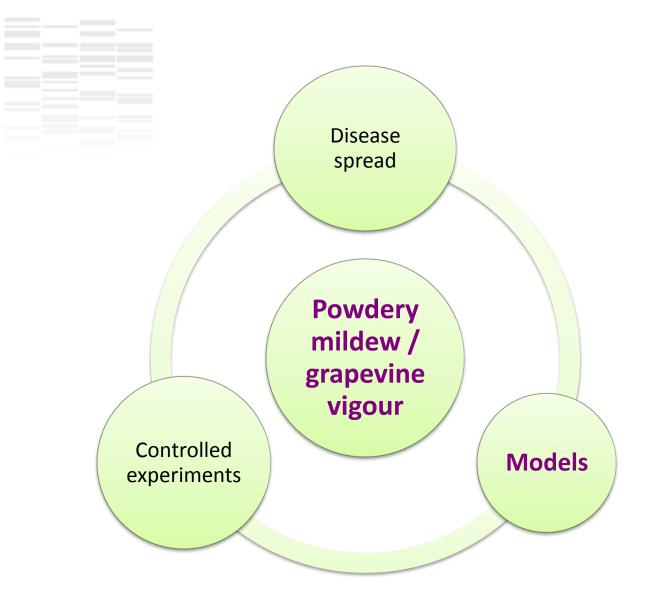




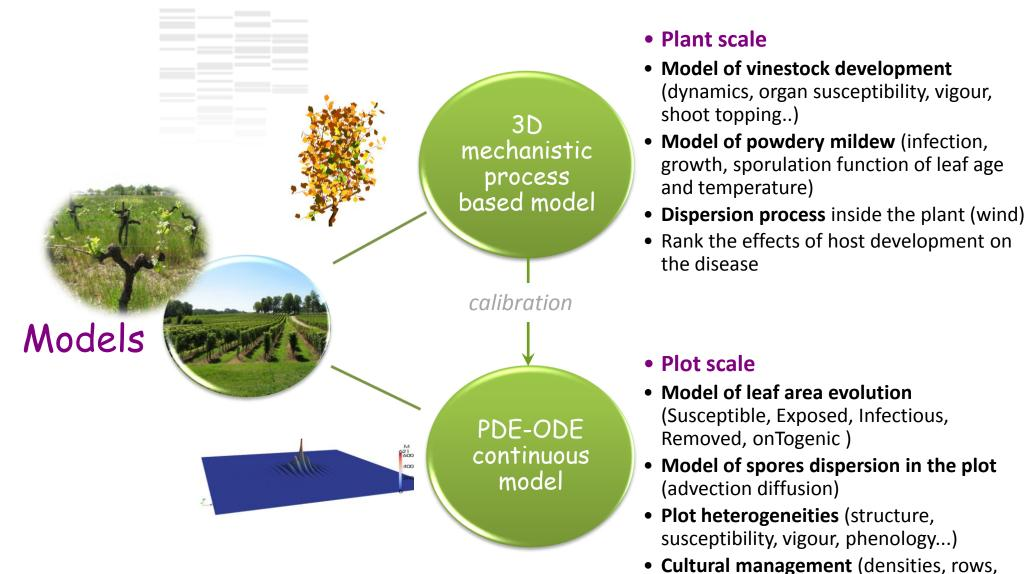
The cultural management tested did impact the leaf susceptibility

The effect of vigour on disease reduction is consecutive of the higher rate of leaves production (resource effect)









fungicide, topping)





Plot scale

Strong effect of the date of contamination = proportion of young susceptible leaves

Strong effect of the emergence rate of leaves = vigour effect

Effects vary depending on the climatic scenario = effect of temperature on the rate of plant growth

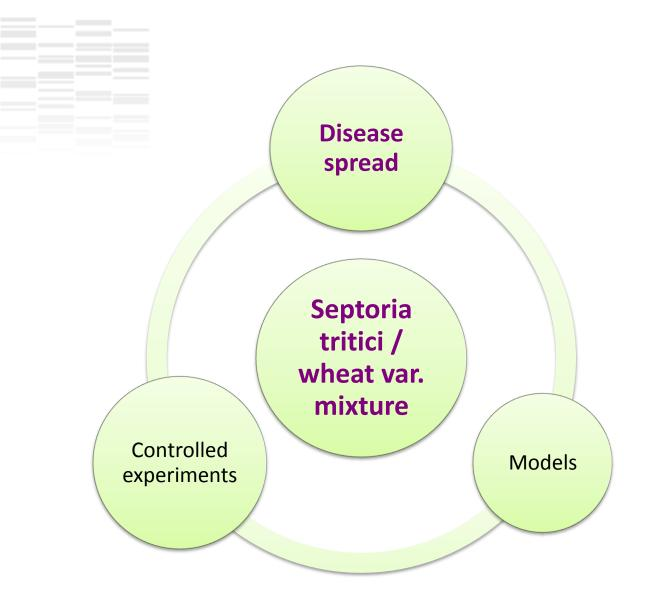
The ontogenic resistance parameter is sensitive to the date of contamination

Calonnec et al., 2008, *Plant Pathology* Burie et al., 2011, *Annals of botany* Stronger effect on disease reduction when Heterogeneities are combined in rows rather than in patches

Highest effect when combining fully resistant and susceptible varieties in rows

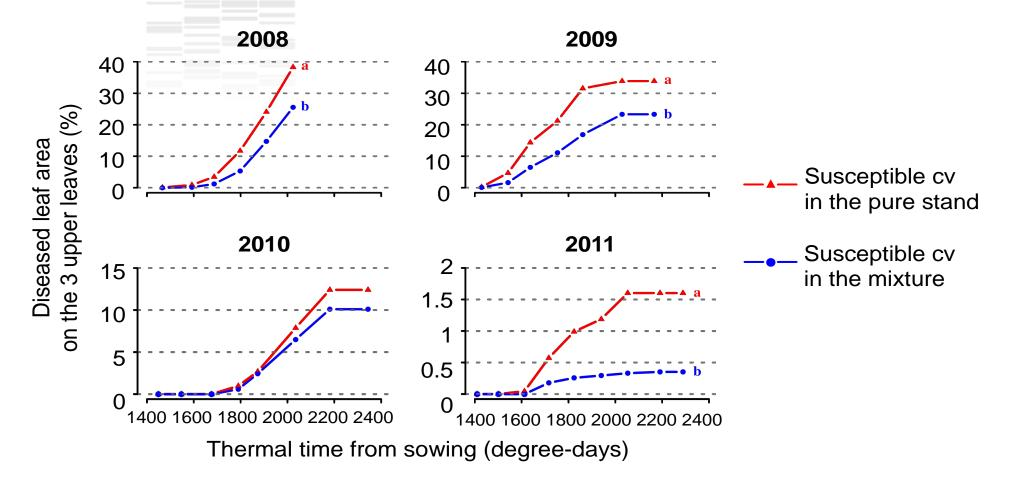
Mammeri et al., 2014, Ecological Modelling



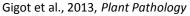




Evolution of disease spread on wheat cultivar mixture



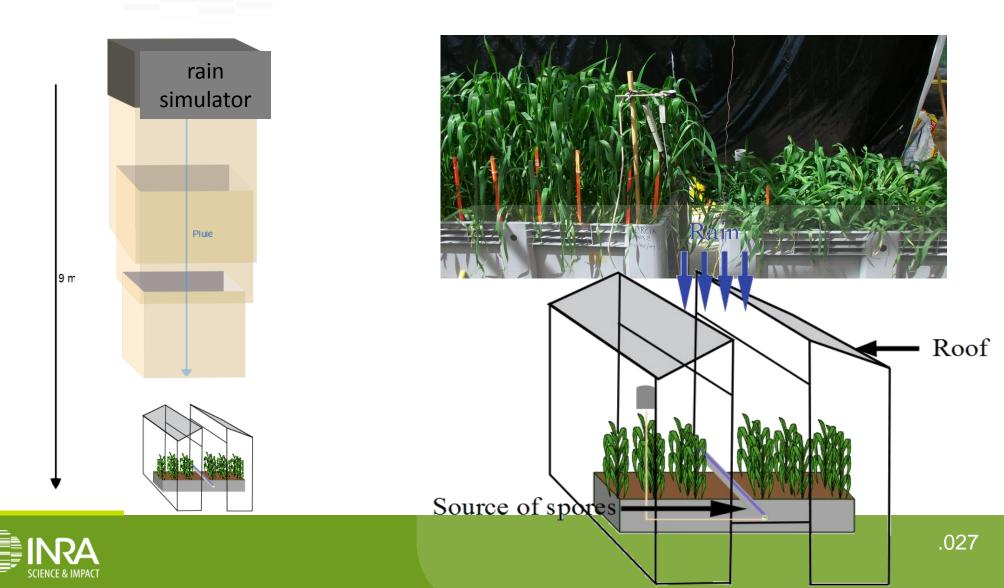
Up to 42% reduction of disease leaf area for the three upper leaves. After major rainfall events, the number of sporulating lesions on the susceptible cultivar was reduced on average by 45% in the mixture compared to the pure stand.



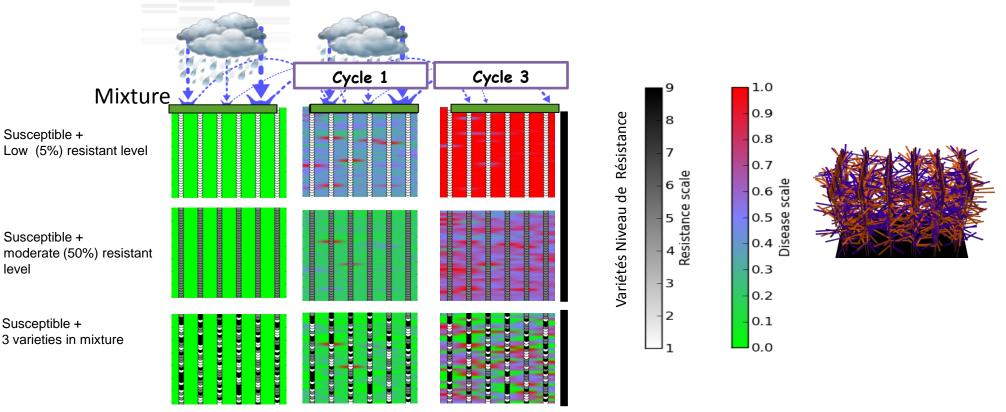


Controlled experiments to disentangle the processes

A rain simulator to quantify the effect of crop density or architecture on splash dispersal



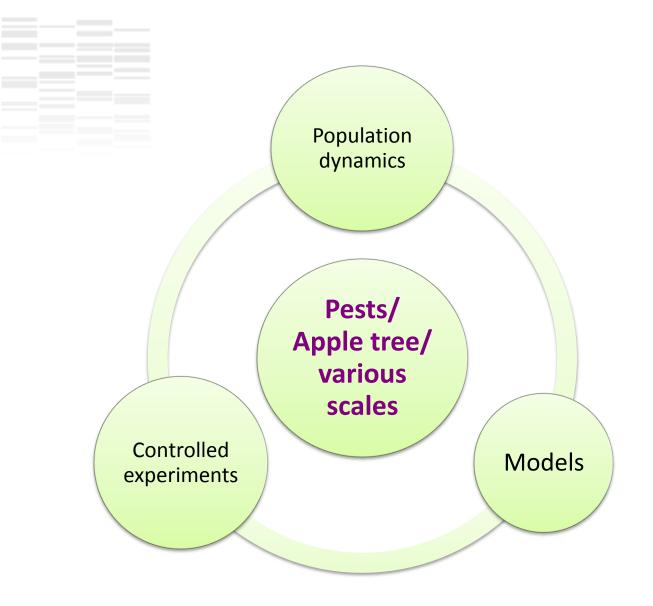
A model at the plot scale to simulate disease spread and rain in varietal mixture



Disease was reduced by 45% at the end of the season due to cumulative effects of reduction of spore dispersion by splashing

Saint-Jean et al. 2008, Aspect of Applied Biology; Gigot et al. 2013







Integration of Climate, microclimate and plant models to predict the dynamics of insects

Regional climate model



Radiation interception model inside the canopy

Cascading through spatial scales to predict the behaviour of insects (miners) or arthropods with climate change

Micro-climate model at the leaf scale

Pest heat budget = individual performance Population dynamic models





These models are used as predictive models to forecast the impact of climate change on insects

When simulating climate change at the end of the century, spotted tentiform leaf miner mortality was 12% higher for pruned orchard than for unpruned ones.

Saudreau et al., 2013, Trees.

The variability in insect development time and mortality within a year change markedly with climatic variations = best to use non-linear rate curves and insect body temperatures instead of air temperature in forecasting models

Pincebourde et al., 2007, Journal of Animal Ecology

Pincebourde and Woods, 2012, Functional Ecology







EpiArch a network & SMaCH Key action



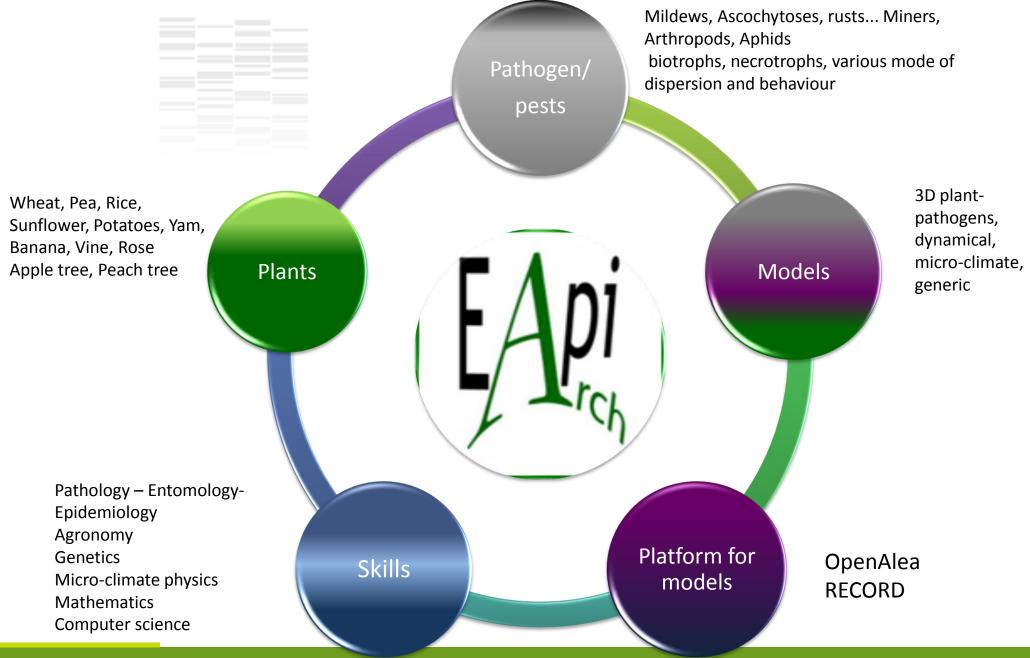




.033

- A SMaCH key action and a scientific network of about 40 scientists
- 4 INRA scientific divisions involved: Plant Health & Environment, Environment & Agronomy, Plant Biology and
- Breeding, Mathematical and Computer Science,







A special issue of European Journal of Plant Pathology (2013) vol. 135(3)



<u>B. Tivoli</u> et al., Current knowledge on plant/canopy architectural traits that reduce the expression and development of epidemics

<u>E. Costes et al.</u>, Introduction to plant architecture, its diversity and manipulation in agronomic conditions

<u>A. Calonnec</u> et al - Effect of plant growth and canopy architecture on pathogen development processes and consequences for the epidemic and population dynamics.

<u>B. Ney et al</u> - Physiological modifications (vigour and senescence) induced by several traits of plant/canopy architecture and/or by disease severity: consequences on disease epidemiology

D. Andrivon et al - Designing and validating architectural ideotypes to reduce epidemic development

<u>B. Richard et al.</u>, Effect of pea canopy architecture on microclimate and consequences on aschochyta blight infection under field conditions



• Review article in a popular science magazine: Biofutur



L adynamique de croissance d'une population de plantes au cours de la saison est la conséquence de modifications de traits architecturaux ou de pratiques culturales. La production de nouveaux organes modifie, en

trophique entre les organes...) et exogènes (répartition de la lumière peuvent être modifiés... ère, quantité d'eau dans le sol, eléments nutritifs, température, ven...). Pour les plantes prérennes, la certistation azoicé ou l'utilisates changements importants dans la croissance et l'architecture peuvent des monitories journ un rôle important dans

Agnès Calonnec
UMR 1065 Sante et agro-écologie
 du vigroble,
 Centre de recherches Inna
 de Bordeau-Apdularine,
 de Bordeau-Apdularine,
 de andeau-Apdularine,
 de Bordeau-Apdularine,
 de Bordeau-Apdularine,

• A project article in the INRA web magazine dedicated to the transfer of agriculture innovations



